



BAYERISCHE AKADEMIE DER WISSENSCHAFTEN Technische Universität München

Superconductivity and Low Temperature Physics I



Lecture Notes Winter Semester 2023/2024

R. Gross © Walther-Meißner-Institut

Chapter 5


Josephson Effects



5. Josephson Effects

- 5.1 Josephson Equations
 - 5.1.1 SIS Josephson Junction
 - 5.1.2 Ambegaokar-Baratoff relation
- **5.2 Josephson Coupling Energy**
 - **5.2.1** Josephson Junction with applied current
- **5.3 Applications of the Josephson Effect**

5 Josephson Effects



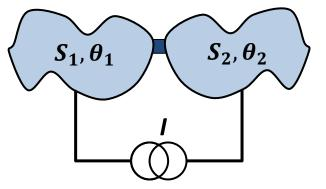
Brian David Josephson born 04.01.1940

What happens if we weakly couple two superconductors ?

Possible new effects in superconductive tunnelling, Physics Letters 1(7), 251-253 (1962)

- what happens if we weakly couple two superconductors?
 - coupling by tunneling barriers, point contacts, normal conducting layers, etc.
 - do they form a bound state such as a molecule?
 - if yes, what is the binding energy?
- B.D. Josephson in 1962

(Nobel Prize in physics with Esaki and Giaever in 1973)



→ Cooper pairs can tunnel through thin insulating barrier (T = transmission amplitude for single charge carriers) expectation: tunneling probability for pairs $\propto (|T|^2)^2$ → extremely small $\sim (10^{-4})^2$

> **Josephson:** tunneling probability for pairs $\propto |T|^2$ coherent tunneling of pairs (*"tunneling of macroscopic wave function"*)

predictions:

finite supercurrent at zero applied voltage

Josephson effects

- > oscillation of supercurrent at constant applied voltage
- finite binding energy of coupled SCs = Josephson coupling energy

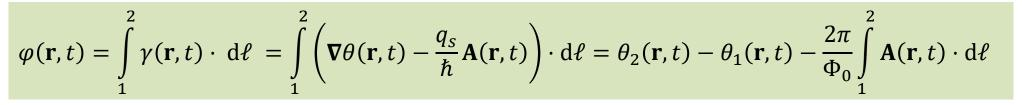
- coupling is weak \rightarrow supercurrent density between S_1 and S_2 is small $\rightarrow |\psi|^2 = n_s$ is not changed in S_1 and S_2
- supercurrent density depends on gauge invariant phase gradient:

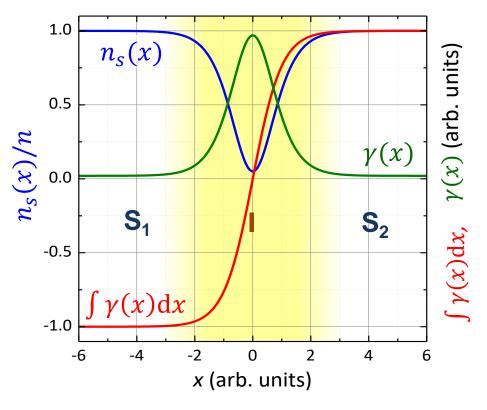
$$\mathbf{J}_{s}(\mathbf{r},t) = \frac{q_{s}n_{s}(\mathbf{r},t)\hbar}{m_{s}} \left\{ \nabla\theta(\mathbf{r},t) - \frac{q_{s}}{\hbar} \mathbf{A}(\mathbf{r},t) \right\} = \frac{q_{s}n_{s}(\mathbf{r},t)\hbar}{m_{s}} \ \gamma(\mathbf{r},t)$$

- simplifying assumptions:
 - current density is spatially homogeneous
 - $-\gamma(\mathbf{r},t)$ varies negligibly in S_1 and S_2
 - − J_s is equal in electrodes and junction area → γ in S_1 and S_2 much smaller than in insulator I

• approximation:

- replace gauge invariant phase gradient γ by *gauge invariant phase difference* φ :





2023)

titut (2004

© Walther-Meiß

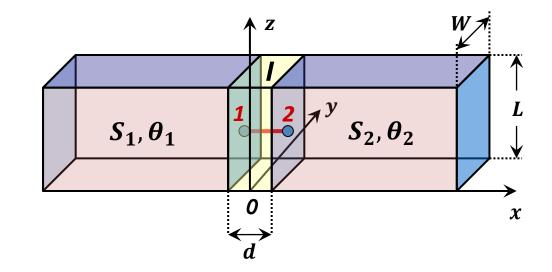
Marx

Gross and

first Josephson equation:

- we expect: $J_s = J_s(\varphi)$ $J_s(\varphi) = J_s(\varphi + n \cdot 2\pi)$
- for $J_s = 0$: phase difference must be zero:

$$J_s(0) = J_s(n \cdot 2\pi) = 0$$



 J_c = crititical or maximum Josephson current density

general formulation of 1st Josephson equation: current-phase relation

• in most cases: we have to keep only 1st term (especially for weak coupling):

 $J_s(\varphi) = J_c \sin \varphi$ **1**st Josephson equation

• generalization to spatially inhomogeneous supercurrent density:

 $J_s(y,z) = J_c(y,z) \sin \varphi(y,z)$

derived by Josephson for SIS junctions

supercurrent density J_s varies sinusoidally with phase difference $\varphi = \theta_2 - \theta_1$ w/o external potentials

second Josephson equation (for spatially homogeneous junction)

• take time derivative of the gauge invariant phase difference $\varphi(t) = \theta_2(t) - \theta_1(t) - \frac{2\pi}{\Phi_2} \int_1^2 \mathbf{A}(t) \cdot dt$

$$\frac{\partial \varphi(t)}{\partial t} = \frac{\partial \theta_2(t)}{\partial t} - \frac{\partial \theta_1(t)}{\partial t} - \frac{2\pi}{\Phi_0} \frac{\partial}{\partial t} \int_{1}^{2} \mathbf{A}(t) \cdot dt$$

• substitution of the energy-phase relation $\hbar \frac{\partial \theta(t)}{\partial t} = -\left\{\frac{1}{2n_s}\Lambda \mathbf{J}_s^2(t) + q_s\phi_{\rm el}(\mathbf{r},t)\right\}$ gives:

$$\frac{\partial \varphi(t)}{\partial t} = -\frac{1}{\hbar} \left(\frac{\Lambda}{2n_s} \left[\mathbf{J}_s^2(2) - \mathbf{J}_s^2(1) \right] + q_s [\phi_{\rm el}(2) - \phi_{\rm el}(1)] \right) - \frac{2\pi}{\Phi_0} \frac{\partial}{\partial t} \int_1^2 \mathbf{A}(t) \cdot \mathrm{d}t$$

supercurrent density across the junction is *continuous* $(\mathbf{J}_s(1) = \mathbf{J}_s(2))$:

$$\frac{\partial \varphi(t)}{\partial t} = \frac{2\pi}{\Phi_0} \int_{1}^{2} \left(-\nabla \phi_{\rm el} - \frac{\partial \mathbf{A}(t)}{\partial t} \right) \cdot \mathrm{d}\ell$$

(term in parentheses = electric field)

$$\frac{\partial \varphi(t)}{\partial t} = \frac{2\pi}{\Phi_0} \int_{1}^{2} \mathbf{E}(t) \cdot d\ell = \frac{2\pi}{\Phi_0} V(t) = \frac{q_s V(t)}{\hbar}$$
voltage drop V

2nd Josephson equation: *voltage – phase relation*

• for a constant voltage V across the junction:

$$\frac{\partial \varphi(t)}{\partial t} = \frac{2\pi}{\Phi_0} V = \frac{q_s V}{\hbar} \qquad \text{integration yields:} \quad \varphi(t) = \varphi_0 + \frac{2\pi}{\Phi_0} V \cdot t = \varphi_0 + \frac{q_s}{\hbar} V \cdot t$$

phase difference increases linearly in time

• supercurrent density J_s oscillates at the Josephson frequency $\nu = V/\Phi_0$:

$$J_s(\varphi(t)) = J_c \sin \varphi(t) = J_c \sin \left(\frac{2\pi}{\Phi_0} V \cdot t\right) \qquad \qquad \frac{\nu}{V} = \frac{\omega/2\pi}{V} = \frac{1}{\Phi_0} = 483.597 \ 9 \ \frac{\text{MHz}}{\mu \text{V}}$$

→ Josephson junction = voltage controlled oscillator

- applications:
 - Josephson voltage standard
 - microwave sources
 -

Josephson coupling energy E_I : binding energy of two coupled superconductors

$$\frac{E_J}{A} = \int_0^{t_0} J_s V \, \mathrm{d}t = \int_0^{t_0} J_c \sin \varphi \left(\frac{\Phi_0}{2\pi} \frac{\partial \varphi}{\partial t}\right) \, \mathrm{d}t = \frac{\Phi_0 J_c}{2\pi} \int_0^{\varphi} \sin \varphi' \, \mathrm{d}\varphi'$$

with $\varphi(0) = 0$ and $\varphi(t_0) = \varphi$ A = junction area

integration yields:

$$\frac{E_J}{A} = \frac{\Phi_0 J_c}{2\pi} (1 - \cos \varphi)$$
 Josephson coupling energy (per junction area)

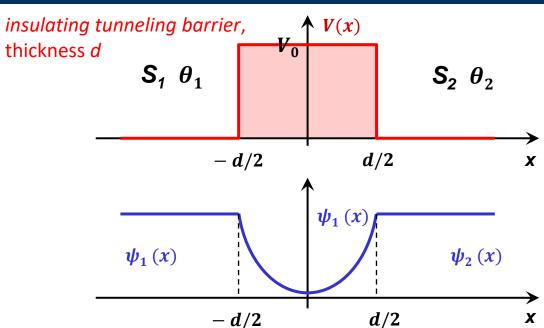


- derive the Josephson equations
 - starting point is time-dependent Schrödinger equation

$$\iota\hbar\frac{\partial\psi(\mathbf{r},t)}{\partial t} = E\,\psi(\mathbf{r},t)$$

S₁ and S₂ are described by macroscopic wave functions

$$\psi_1(\mathbf{r},t) = \psi_{01} e^{i\theta_1(\mathbf{r},t)} \qquad n_{s1} = |\psi_{01}|^2$$
$$\psi_2(\mathbf{r},t) = \psi_{02} e^{i\theta_2(\mathbf{r},t)} \qquad n_{s2} = |\psi_{02}|^2$$



 $\Delta \phi = \frac{E_1 - E_2}{|a_1|} = \frac{E_1 - E_2}{2e} = \frac{1}{2} \frac{E_1 - E_2}{e}$

- finite coupling between S_1 and S_2 is introduced by small coupling constant C (tunnel coupling)

$$i\hbar \frac{\partial \psi_1(\mathbf{r},t)}{\partial t} = E_1 \psi_1(\mathbf{r},t) + \mathcal{C}_{LR} \psi_2(\mathbf{r},t) = +e\Delta \phi \psi_1(\mathbf{r},t) + \mathcal{C}_{LR} \psi_2(\mathbf{r},t)$$
$$i\hbar \frac{\partial \psi_2(\mathbf{r},t)}{\partial t} = E_2 \psi_2(\mathbf{r},t) + \mathcal{C}_{RL} \psi_1(\mathbf{r},t) = -e\Delta \phi \psi_2(\mathbf{r},t) + \mathcal{C}_{RL} \psi_1(\mathbf{r},t)$$

- by inserting the wave functions ψ_1, ψ_2 into the time-dependent Schhrödinger equation we obtain for the imaginary part:

$$\frac{\partial \theta_1(t)}{\partial t} = -\frac{C}{\hbar} \sqrt{\frac{n_{s2}}{n_{s1}}} \cos \varphi(t) - \frac{e\Delta \phi}{\hbar}$$
$$\frac{\partial \theta_2(t)}{\partial t} = -\frac{C}{\hbar} \sqrt{\frac{n_{s1}}{n_{s2}}} \cos \varphi(t) + \frac{e\Delta \phi}{\hbar}$$

we use
$$C_{\text{LR}} = C_{\text{RL}} = C$$
 and $\varphi = \theta_2 - \theta_1$,

- for the **real part** we obtain:

$$\frac{\partial n_{s1}(t)}{\partial t} = +\frac{2C}{\hbar}\sqrt{n_{s1}n_{s2}}\sin\varphi(t)$$
$$\frac{\partial n_{s2}(t)}{\partial t} = -\frac{2C}{\hbar}\sqrt{n_{s1}n_{s2}}\sin\varphi(t)$$

1 >

we see that
$$\frac{\partial n_{s1}(\mathbf{r},t)}{\partial t} = -\frac{\partial n_{s2}(\mathbf{r},t)}{\partial t} \Rightarrow$$
 conservation of particle number

- supercurrent density:

$$J_{s}^{1 \to 2} = \frac{2e}{A} \frac{\partial N_{s1}(t)}{\partial t}$$

$$J_{s}^{2 \to 1} = \frac{2e}{A} \frac{\partial N_{s2}(t)}{\partial t}$$

$$J_{s}^{2 \to 1} = \frac{2e}{A} \frac{\partial N_{s2}(t)}{\partial t}$$

$$I_{s}^{1 \to 2} - J_{s}^{2 \to 1} = \frac{4eC}{\hbar A} \sqrt{N_{s1}N_{s2}} \sin \varphi(t) = J_{c} \sin \varphi(t)$$

$$N_{s1,s2} = V_{1,2}n_{s1,s2}$$

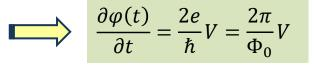
$$I_{s}^{s1} = V_{s1,s2} + V_{s1,s2}$$

1st Josephson equation (current-phase relation)

- the 2nd Josephson equation is obtained from the gauge invariant phase difference $\varphi(\mathbf{r},t) = \theta_2(\mathbf{r},t) - \theta_1(\mathbf{r},t) - \frac{2\pi}{\Phi_0} \int_1^2 \mathbf{A}(\mathbf{r},t) \cdot d\ell$

$$\frac{\partial \varphi(t)}{\partial t} = \frac{\partial \theta_2(t)}{\partial t} - \frac{\partial \theta_1(t)}{\partial t} - \frac{2e}{\hbar} \frac{\partial}{\partial t} \int_1^2 \mathbf{A}(\mathbf{r}, t) \cdot d\ell$$
$$\frac{\partial \varphi(t)}{\partial t} = \frac{2e\Delta \phi}{\hbar} - \frac{2e}{\hbar} \frac{\partial}{\partial t} \int_1^2 \mathbf{A}(\mathbf{r}, t) \cdot d\ell \qquad \text{for } n_{s1} = n_{s2}$$
$$\frac{\partial \varphi(t)}{\partial t} = \frac{2e}{\hbar} \int_{1}^2 \left[-\nabla \phi - \frac{\partial}{\partial t} \mathbf{A}(\mathbf{r}, t) \right] \cdot d\ell$$
$$= \frac{V}{\hbar} \int_{1}^{2} \left[-\nabla \phi - \frac{\partial}{\partial t} \mathbf{A}(\mathbf{r}, t) \right] \cdot d\ell$$

$$\frac{\partial \theta_1(t)}{\partial t} = -\frac{C}{\hbar} \sqrt{\frac{n_{s2}}{n_{s1}}} \cos \varphi(t) - \frac{e\Delta \phi}{\hbar}$$
$$\frac{\partial \theta_2(t)}{\partial t} = -\frac{C}{\hbar} \sqrt{\frac{n_{s1}}{n_{s2}}} \cos \varphi(t) + \frac{e\Delta \phi}{\hbar}$$



2nd Josephson equation (voltage-phase relation)

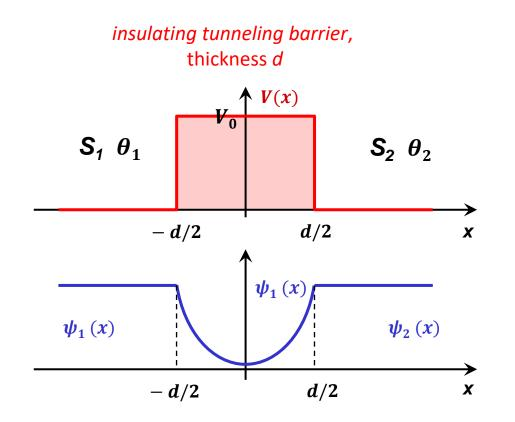
calculation of the maximum Josephson current density: How does T_{LR} depend on height and thickness of barrier?

calculation by the wave matching method

solve time-independent Schrödinger equation for S₁, S₂ and barrier region and match solution at interfaces

$$-\frac{\hbar^2}{2m_s} \nabla^2 \psi(\mathbf{r}) = (E_0 - V_0)\psi(\mathbf{r})$$

with $\psi(\mathbf{r}) = \psi_0(\mathbf{r}) e^{i\theta(\mathbf{r})}$



$$-\frac{\hbar^2}{2m_s} \nabla^2 \psi(\mathbf{r}) = (E_0 - V_0)\psi(\mathbf{r})$$

• assumption:

homogeneous barrier and supercurrent flow \rightarrow 1D problem

• solutions:

- in superconductors: $\psi_{1,2}(x) = \psi_{01,02} e^{i\theta_{1,2}(x)} = \sqrt{n_{s1,s2}} e^{i\theta_{1,2}(x)}$ (macrosopic wave function)

- in insulator: sum of decaying and growing exponentials $\psi(x) = A \cosh(\kappa x) + B \sinh(\kappa x)$

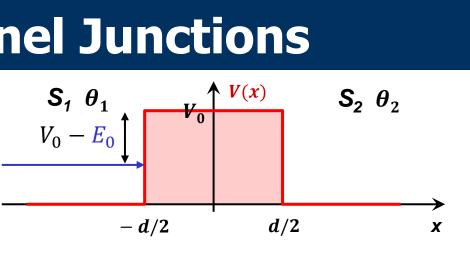
- characteristic decay constant:
$$\kappa = \sqrt{2m_s(V_0 - E_0)/\hbar^2}$$
 for $E_0 < V_0$

• coefficients A and B are determined by the boundary conditions at $x = \pm d/2$:

 $\psi(x = -d/2) = \sqrt{n_{s1}} e^{i\theta_1}$ $\psi(x = +d/2) = \sqrt{n_{s2}} e^{i\theta_2}$

 $n_{1,2}$, $\theta_{1,2}$: Cooper pair density and wave function phase at the boundaries $x = \pm d/2$

 $\sqrt{n_{s1}} e^{i\theta_1} = A \cosh(\kappa d/2) - B \sinh(\kappa d/2)$ $\sqrt{n_{s2}} e^{i\theta_2} = A \cosh(\kappa d/2) + B \sinh(\kappa d/2)$



• solving for A and B:
$$A = \frac{\sqrt{n_{s1}} e^{i\theta_1} + \sqrt{n_{s2}} e^{i\theta_2}}{\cosh(\kappa d/2)} \qquad B = -\frac{\sqrt{n_{s1}} e^{i\theta_1} - \sqrt{n_{s2}} e^{i\theta_2}}{2\sinh(\kappa d/2)} \qquad \psi(x) = A\cosh(\kappa x) + B\sinh(\kappa x)$$
• supercurrent density:
$$J_s = \frac{q_s \hbar}{2m_s i} (\psi \nabla \psi^* - \psi^* \nabla \psi)$$
• substituting the coefficients A and B (after some lengthy calculation):

$$J_s = J_c \sin(\theta_2 - \theta_1) = J_c \sin \varphi$$
current-phase relation

$$\mathbf{J}_{c} = -\frac{q_{s}\hbar\kappa}{m_{s}} \underbrace{\frac{\sqrt{n_{s1}n_{s2}}}{2\sinh(\kappa d/2)\cosh(\kappa d/2)}}_{=\sinh(2\kappa d)} = -\frac{q_{s}\hbar\kappa}{m_{s}} \frac{\sqrt{n_{s1}n_{s2}}}{\sinh(2\kappa d)}$$
maximum Josephson current density

• real junctions:

$$V_0 \approx \text{few eV} \Rightarrow 1/\kappa < 1 \text{ nm}, \ d \approx \text{few nm} \Rightarrow \kappa d \ll 1, \ \text{then } \sinh(2\kappa d) \simeq \frac{1}{2}\exp(2\kappa d), \ q_s = -2e$$
:

• maximum Josephson current density decays exponentially with increasing barrier thickness

d:
$$\mathbf{J}_{c} = \frac{2e\hbar\kappa}{m_{s}} 2\sqrt{n_{s1}n_{s2}} \exp(-2\kappa d) \qquad q_{s} = -2e$$

more elaborate theory of tunneling between superconductors

• open questions

M. H. Cohen, L. M. Falicov, and J. C. Phillips, *Superconductive Tunneling*, Phys. Rev. Lett. **8**, 316-318 (1962).

B. D. Josephson, *Possible new effects in superconductive tunnelling*, Physics Letters <u>1</u>(7), 251-253 (1962)

- what is the charge crossing the tunneling barrier when a Bogoliubov quasiparticle tunnels from S₁ to S₂
- what is the role of the coherence factors ?
- only brief description of theoretical approach

Hamiltonian:

$$\mathcal{H} = \mathcal{H}_{\mathrm{L}} + \mathcal{H}_{\mathrm{R}} + \mathcal{H}_{T}$$

 $\mathcal{H}_T = \sum_{\mathbf{kq}} T_{\mathrm{LR}} \underbrace{\left(c_{\mathbf{k}}^{\dagger} c_{\mathbf{q}} + c_{\mathbf{q}}^{\dagger} c_{\mathbf{k}}\right)}_{\mathbf{kq}}$

 \mathcal{H}_T = tunneling hamiltonian, small extra term

transfer electrons from states ${\bf k}$ on left to ${\bf q}$ on rhs of the barrier and vice versa

matrix elements, fall of exponentially with barrier thickness d

determination of the tunneling current by calculation of $\langle \dot{\mathcal{N}}_{
m L}
angle = -\langle \dot{\mathcal{N}}_{
m R}
angle$ by using the equation of motion for $\dot{\mathcal{N}}_{
m L,R}$

 $\iota\hbar\dot{\mathcal{N}}_{\mathrm{L,R}} = \left[\mathcal{N}_{\mathrm{L,R}}, \mathcal{H}\right] = \left[\mathcal{N}_{\mathrm{L,R}}, \mathcal{H}_{T}\right] \quad \text{as } \mathcal{H}_{\mathrm{L}}, \mathcal{H}_{\mathrm{R}} \text{ commute with } \mathcal{N}_{\mathrm{L,R}} \text{ (conserve particle number)}$

more elaborate theory of tunneling between superconductors

tunneling current:

$$\mathcal{I} = q\dot{\mathcal{N}} = \frac{q}{\iota\hbar}[\mathcal{N}, \mathcal{H}_T]$$

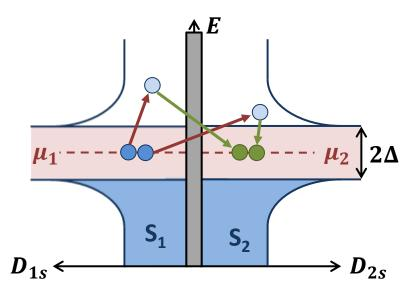
q = charge transported per tunneling particle

NIN-junction:

$$\mathcal{I} = \frac{e}{\iota \hbar} \sum_{\mathbf{kq}} T_{\mathbf{kq}} \left(c_{\mathbf{k}}^{\dagger} c_{\mathbf{q}} - c_{\mathbf{q}}^{\dagger} c_{\mathbf{k}} \right)$$

for tunneling between two normal metals

• SIS-junction: we have to replace $c_{\mathbf{k},\mathbf{q}}^{\dagger}c_{\mathbf{k},\mathbf{q}}$ by the Bogoliubov quasiparticle excitation and anihilation operators $\alpha_{\mathbf{k},\mathbf{q}}^{\dagger}, \alpha_{\mathbf{k},\mathbf{q}}, \beta_{\mathbf{k},\mathbf{q}}^{\dagger}, \beta_{\mathbf{k},\mathbf{q}}$



- visualization of Josephson tunneling as a 2 step process
 - **step 1**: blue Cooper pair in S_1 is broken up and one excitation crosses barrier into S_2
 - resulting intermediate state (light blue) is classically forbidden but allowed within uncertainty relation
 - step 2: second excitation crosses barrier and recombines with the first forming green Cooper pair

Josephson tunneling may be viewed as a second order process and $\propto |T|^4$. However, Josephson was assuming a constant (and not arbitrary) phase difference between initial and final states. Then, the quantum mechanical treatment yields a supercurrent $\propto |T|^2$

[•] remark:

tunneling in SIS junctions at finite voltage – quasiparticle tunneling

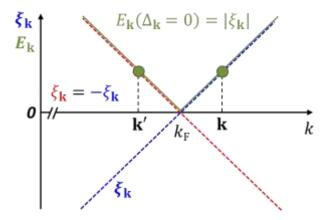
evaluation of $\langle \dot{\mathcal{N}} \rangle$ shows that coherence factors are not dropping out (cf. 4.4.2)

$$J_{\rm qp} \propto -\frac{e|T|^2}{\iota\hbar} \sum_{\mathbf{kq}} \frac{u_{\mathbf{k}}^2 u_{\mathbf{q}}^2 (f_{\mathbf{k}} - f_{\mathbf{q}})}{E_{\mathbf{k}} - E_{\mathbf{q}} + eV}$$

sum has to be taken over electron and hole branches on both sides
 → coherence factors all disappear (see argument given below)
 → sum → integration: principal part integrals all cancel,

only residues at poles are left

- qualitative argument:
 - ➤ tunneling from state |qσ⟩ into a state |kσ⟩ is only possible if pair state (k ↑, -k ↓) is empty
 → resulting tunneling probability is ∝ |u_k|² |T_{kq}|²
 - \succ for each state $|\mathbf{k}\sigma\rangle$ there exists a state $|\mathbf{k}'\sigma\rangle$ with $E_{\mathbf{k}} = E_{\mathbf{k}'}$ but with $\xi_{\mathbf{k}'} = -\xi_{\mathbf{k}}$
 - $\rightarrow \text{ resulting tunneling probability is } \propto |u_{\mathbf{k}'}|^2 \left|T_{\mathbf{k}'\mathbf{q}}\right|^2 \underset{|u(-\xi_{\mathbf{k}})|=|v(\xi_{\mathbf{k}})|}{=} \frac{|v_{\mathbf{k}}|^2 \left|T_{\mathbf{k}'\mathbf{q}}\right|^2}{|v_{\mathbf{k}'\mathbf{q}}|^2}$



total tunneling probability $\propto (|\mathbf{u}_k|^2 + |\mathbf{v}_k|^2) |\mathbf{T}_{kq}|^2 = |\mathbf{T}_{kq}|^2$ does not depend on coherence factors \rightarrow simple "semiconductor model" for quasiparticle tunneling is applicable

M. H. Cohen, L. M. Falicov, and J. C. Phillips, *Superconductive Tunneling*, Phys. Rev. Lett. **8**, 316-318 (1962).

- suppiementary

© Walther-Meißner-Institut (2004

Gross

tunneling in SIS junctions at zero voltage – Josephson tunneling

evaluation of $\langle \dot{\mathcal{N}} \rangle$ shows that coherence factors play an important role

$$I_{\rm s} \propto -\frac{e|T|^2}{\iota\hbar} \sum_{\bf kq} \frac{u_{\bf k} v_{\bf k} u_{\bf q} v_{\bf q} (f_{\bf k} - f_{\bf q}) e^{\iota\varphi}}{E_{\bf k} - E_{\bf q}}$$

- we have to sum up over electron and hole branches on both sides
- > sum \rightarrow integration: principal part integrals do no longer cancel
- > leads to a finite Josephson current density $J_s = J_c \sin \varphi$ at zero voltage with

$$J_{\rm c} = \frac{2e|T|^2}{\hbar A} D_{s1}(E_{\rm F}) D_{s2}(E_{\rm F}) \mathcal{P} \int_{-\infty}^{\infty} d\xi_1 \int_{-\infty}^{\infty} d\xi_2 \frac{\Delta_1}{E_1} \frac{\Delta_2}{E_2} \frac{f(E_1)f(E_2)}{E_1 - E_2}$$

 $\mathcal{P} = principal part$

for
$$\Delta_1 = \Delta_2$$
:

$$J_c = \frac{\pi}{2eR_nA}\Delta(T)\tanh\left(\frac{\Delta(T)}{2k_{\rm B}T}\right)$$

R. Gross © Walther-Meißner-Institut (2004 - 2023) - supplementary materia

5.1.2 Ambegaokar-Baratoff Relation

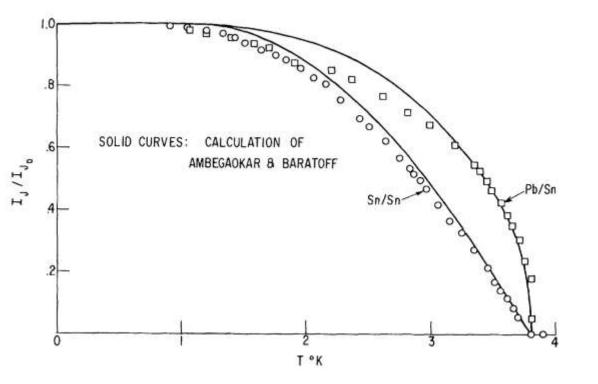
important result of elaborate tunneling theory

• ratio of maximum Josephson current density J_c and $J_{NIN} = J_{qp}(eV \gg 2\Delta) \propto 1/R_n A = const$

→
$$\frac{J_c}{J_{\text{NIN}}} = J_c R_n A = I_c R_n = const.$$

Ambegaokar-Baratoff relation:

$$I_c R_n = \frac{\pi}{2e} \Delta(T) \tanh\left(\frac{\Delta(T)}{2k_{\rm B}T}\right)$$

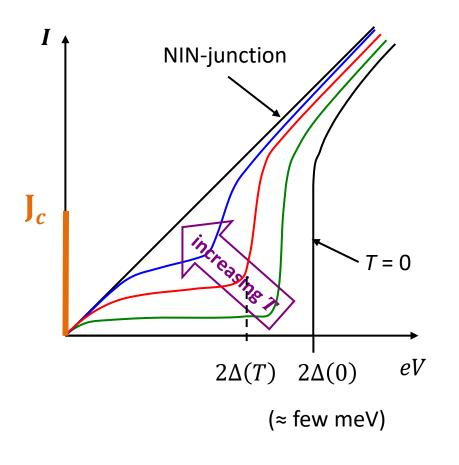


V. Ambegaokar, A. Baratoff, *Tunneling Between Superconductors*, Phys. Rev. Lett. <u>10</u>, 486-489 (1963).

M.D. Fiske, Rev. Mod. Phys. <u>36</u>, 221–222 (1964) Temperature and Magnetic Field Dependences of the Josephson Tunneling Current

5.1.2 Ambegaokar-Baratoff Relation

current-voltage characteristics



• quasiparticle tunneling (cf. 4.4.2):

at
$$eV > 0$$

 $\overline{\mathbf{J}_{s}(t)} = \mathbf{J}_{c} \ \overline{\sin(\varphi(t))} = \mathbf{J}_{c} \ \overline{\sin\left(\frac{2eV}{\hbar}t\right)} = 0$

at
$$eV \gg 2\Delta(T)$$

 $\mathbf{J}_{qp}(V) \simeq \mathbf{J}_{NIN}(V) \propto \frac{1}{R_n A} \cdot \exp(-2\kappa d)$

 R_n = normal resistance $\hat{=}$ resistance of NIN tunnel junction

• Cooper pair tunneling:

at
$$eV = 0$$

$$J_{qp}(V = 0) = 0$$

$$J_{c}(V = 0) = \frac{e\hbar\kappa}{m_{s}} 2\sqrt{n_{s1}n_{s2}} \cdot \exp(-2\kappa d)$$

5.2 Josephson Coupling Energy

Josephson coupling energy $E_{\rm I}$: binding energy of two coupled superconductors (cf. 3.2.3)

- the two weakly coupled superconductors form "*molecule*" analogous to H₂ molecule
 → what is the *binding energy* of this molecule ?
- consider a JJ with $J_s = 0$ and then *increase junction current from zero to finite value*
 - − phase difference has to change → phase change corresponds to finite voltage according to voltage-phase relation
 - external source has to supply energy (to accelerate the superelectrons)
 - stored in kinetic energy of moving superelectrons
 - integral of the supplied power $I \cdot V$ to increase current to $I(\varphi) = I_c \sin \varphi$ (voltage during increase of current)

$$\frac{E_J}{A} = \int_0^{t_0} J_s V \, \mathrm{d}t = \int_0^{t_0} J_c \sin \varphi \left(\frac{\Phi_0}{2\pi} \frac{\partial \varphi}{\partial t}\right) \, \mathrm{d}t = \frac{\Phi_0 J_c}{2\pi} \int_0^{\varphi} \sin \varphi' \, \mathrm{d}\varphi' \qquad \qquad \text{with } \varphi(0) = 0 \text{ and } \varphi(t_0) = \varphi$$

$$A = \text{junction area}$$

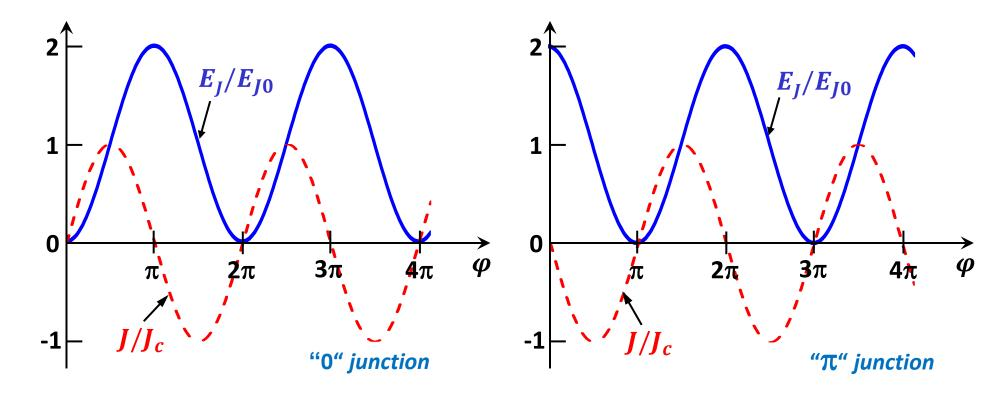
integration yields:

$$\frac{E_J}{A} = \frac{\Phi_0 J_c}{2\pi} (1 - \cos \varphi) = \frac{E_{J0}}{A} (1 - \cos \varphi)$$

Josephson coupling energy (per junction area)

5.2 Josephson Coupling Energy

Josephson coupling energy E_{I} (cf. 3.2.3)



- order of magnitude estimate:
 - typically: $I_c = J_c A \sim 1 \text{ mA} \Rightarrow E_{J0} \simeq 3 \times 10^{-19} \text{ J}$
 - corresponds to thermal energy $k_{\rm B}T$ for $T\simeq 20\ 000\ {
 m K}$
 - − junction with very small critical current: $I_c \simeq 1 \, \mu A \Rightarrow$ thermal energy $\simeq k_{\rm B} \times 20 \, {\rm K}$

WM

5.2.1 Josephson Junction with Applied Current

Josephson junction under the action of an external force (applied current)

- **potential energy** E_{pot} of the system under action of external force: $E_{\text{pot}} = E_J F \cdot x$
 - E_I : intrinsic free energy of the junction
 - F: generalized force (F = I)
 - *x*: generalized coordinate
 - $\Rightarrow F \cdot \partial x / \partial t = \text{power flowing into subsystem} (I \cdot V)$ $\Rightarrow \partial x / \partial t = V:$

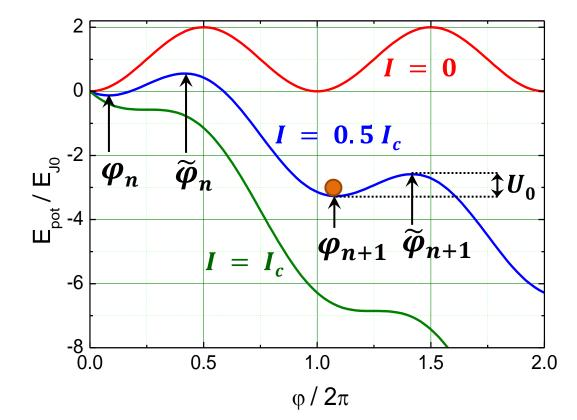
$$x = \int V \, dt = \frac{\hbar}{2e} \, \varphi + c = \Phi_0 \frac{\varphi}{2\pi} + c$$

$$E_{\text{pot}}(\varphi) = E_J(\varphi) - I\left(\Phi_0 \frac{\varphi}{2\pi} + c\right)$$

$$E_{\text{pot}}(\varphi) = \frac{\Phi_0 I_c}{\underbrace{2\pi}_{E_{J0}}} \left(1 - \cos\varphi - \frac{I}{I_c}\varphi\right) + \tilde{c}$$

tilted washboard potential

stable minima at φ_n , unstable maxima at $\tilde{\varphi}_n$, states for different n are equivalent



junction dynamics: motion of "phase particle" φ in tilted washboard potential (not discussed here)

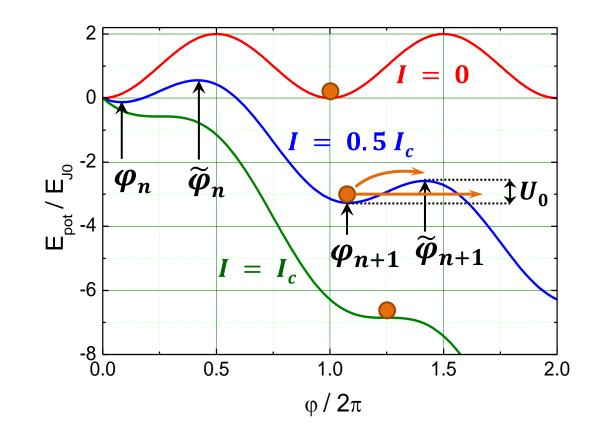
5.2.1 Josephson Junction with Applied Current

 $|I| \le I_c$: *constant phase difference*: $\varphi = \varphi_n = \arcsin(I/I_c) + 2\pi n$

 \rightarrow zero voltage state / ordinary (S) state

 $|I| > I_c$: phase difference increases with time: $\varphi = \varphi(t)$

 \rightarrow finite voltage state / running phase state

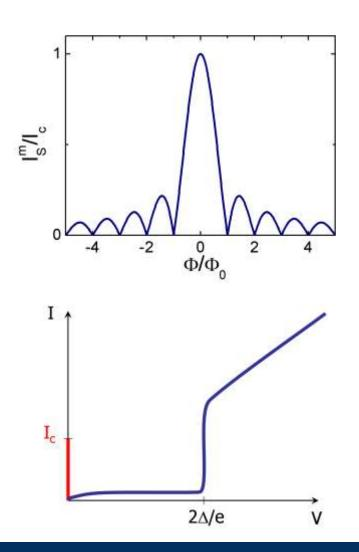


- thermally activated phase slippage
- quantum tunneling of phase

large number of applications in analog and digital electronics

detailed discussion in lecture "Applied Superconductivity"

- *I*^m_S = *I*^m_S(*B*):
 → magnetic field sensors (SQUIDs)
- $\beta_C \gg 1$ (hysteretic IVC)
 - → **bistability**: zero/voltage state
 - → switching devices, Josephson computer, fast DACs
- 2nd Josephson equation
 - \rightarrow voltage controlled oscillator, voltage standard
- nonlinear IVC
 - \rightarrow mixers up to THz, oscillators
- macroscopic quantum behavior
 - \rightarrow superconducting qubits

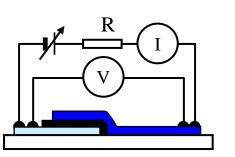


- supplementary mat

Gross © Walther-Meißner-Institut (2004 - 2023)

Josephson junction as fast switching device

- V = 0: Josephson current
- $V \neq 0$: quasiparticle current

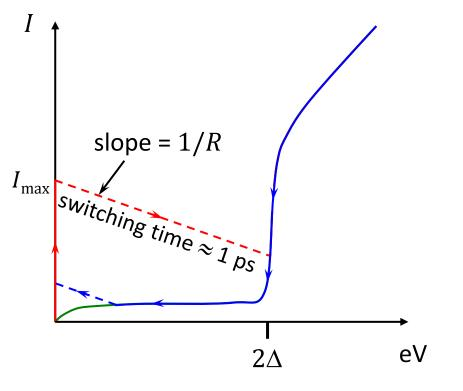


hysteresis:

fast switching device

very low power consumption

 \Rightarrow Josephson digital electronics



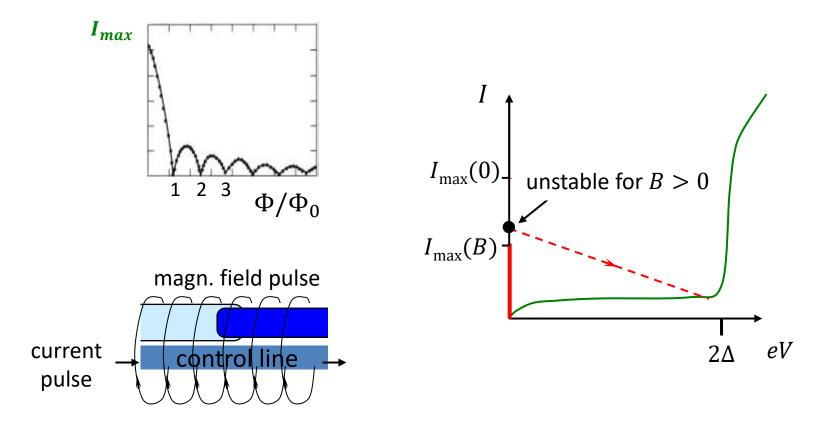
- supplementary materia

| - 2023)

R. Gross © Walther-Meißner-Institut (2004

principle of switching element:


• magnetic field dependence of the maximum Josephson current



- supplementary material

- 2023)

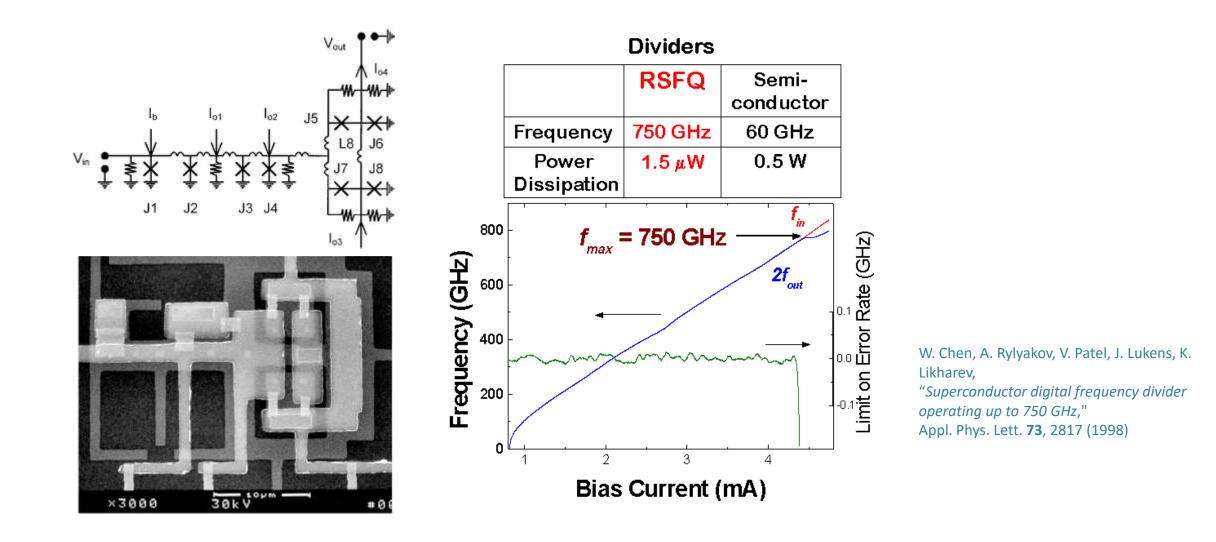
R. Gross © Walther-Meißner-Institut (2004



SEM micrograph of a universal asynchronous DR RSFQ (rapid single flux quantum) logic gate

B. Dimov et al., Universal asynchronous RSFQ gate for realization of Boolean functions of dual-rail binary variables Journal of Physics Conference Series 43(1), 1183 (2006)

superconductor digital frequency divider operating up to 750 GHz




problem: integration of large number of JJs (> 10⁵) with high yield and small parameter spead

- supplementary material

R. Gross © Walther-Meißner-Institut (2004 - 2023)





Stony Brook

FLUX-1

- the first RSFQ MPU
- 8 bit ALU array
- 16 word instruction memory
- 70,000 JJs
- 14 mW
- 20-22 GHz @ *F* = 2.0 um
 - $(\Rightarrow$ 120-140 GHz @ 0.3 um)
- TRW's 4-metal process


www.physics.sunysb.edu/Physics/RSFQ/


- supplementary material

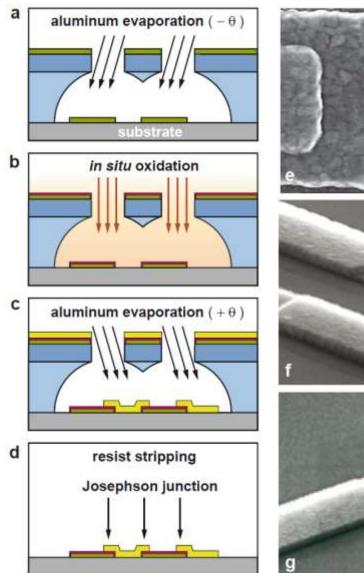
Gross © Walther-Meißner-Institut (2004




superconducting quantum bits

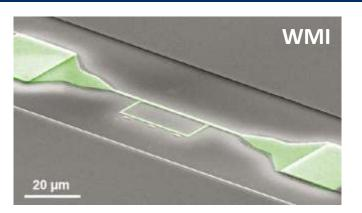
















F. Deppe et al., PRB **76**, 214503 (2007) T. Niemczyk et al., SUST **22**, 034009 (2009)

- supplementary material

i - 2023)

Gross © Walther-Meißner-Institut (2004



www.wmi.badw.de

5.3 Quantum Computing Start-ups



precise definition of the electrical voltage, current and the resistance by using fundamental quantum effects

- Josephson effect: $V = \frac{h}{2e} \cdot f = \Phi_0 \cdot f$
- Single electron pump: $I = \mathbf{e} \cdot f$
- Quantum Hall effect: $V = \frac{h}{e^2} \cdot I = R_{\rm K} \cdot I$

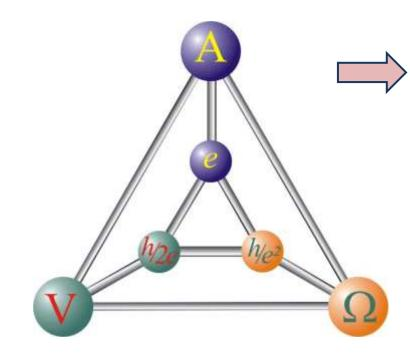
(relation between voltage and time/frequency by flux quantum) (relation between current and time by charge quantum)

(relation between voltage and current by quantum resistance, unit = 1 Klitzing)

allows the reproduction of the physical units Volt, Ampère and Ohm with a very high precision and largely uninfluenced by environmental parameters at any place in the world

realization of the Ampère by single electron pump not realized so far at sufficient precision

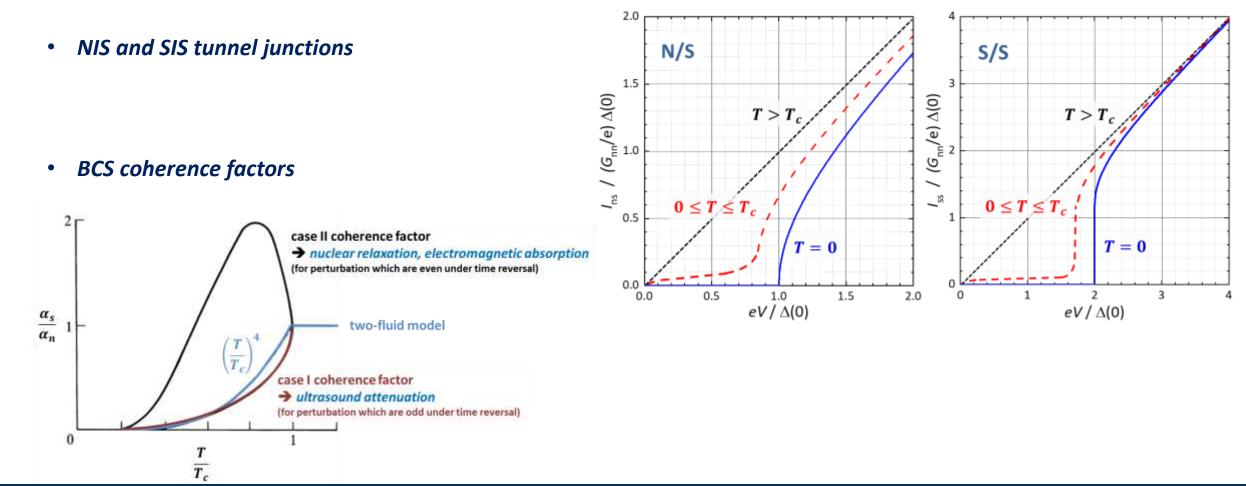
→ would allow an important experimental test of the consistency of the relations between the fundamental constants illustrated in the "*electrical triangle*"



Summary of Lecture No. 10 (1)

• determination of energy gap and DOS by tunneling spectroscopy

$$I_{ns}(V) = \frac{G_{nn}}{e} \int_{-\infty}^{\infty} \frac{D_{s2}(E)}{D_{n2}(E_{\rm F})} \left[f(E) - f(E + eV) \right] dE \qquad \blacksquare \qquad \searrow \qquad G_{ns}(V) = \frac{\partial I_{ns}(V)}{\partial V} = G_{nn} \frac{D_{s2}(eV)}{D_{n2}(E_{\rm F})} \propto D_{s2}(eV) \qquad @ T = 0$$



Summary of Lecture No. 10 (2)

- derivation of Josephson equations from tunneling theory
 - starting point is time-dependent Schrödinger equation

$$\iota\hbar\frac{\partial\psi(\mathbf{r},t)}{\partial t} = E\,\psi(\mathbf{r},t)$$

$$\psi_{1,2}(\mathbf{r},t) = \psi_{01,02} e^{i\theta_{1,2}(\mathbf{r},t)}$$
$$n_{s1,s2} = |\psi_{01,02}|^2$$

- finite coupling between S_1 and S_2 is introduced by small coupling constant C (tunnel coupling)

$$i\hbar \frac{\partial \psi_1(\mathbf{r},t)}{\partial t} = E_1 \psi_1(\mathbf{r},t) + \mathcal{C}_{LR} \psi_2(\mathbf{r},t) = +e\Delta\phi \ \psi_1(\mathbf{r},t) + \mathcal{C}_{LR} \psi_2(\mathbf{r},t)$$
$$i\hbar \frac{\partial \psi_2(\mathbf{r},t)}{\partial t} = E_2 \ \psi_2(\mathbf{r},t) + \mathcal{C}_{RL} \psi_1(\mathbf{r},t) = -e\Delta\phi \ \psi_2(\mathbf{r},t) + \mathcal{C}_{RL} \psi_1(\mathbf{r},t)$$

$$\Delta \phi = \frac{E_1 - E_2}{|q_s|} = \frac{E_1 - E_2}{2e} = \frac{1}{2} \frac{E_1 - E_2}{e}$$

 $I_{s} = J_{s}^{1 \to 2} - J_{s}^{2 \to 1} = \frac{4eC}{\hbar A} \sqrt{N_{s1}N_{s2}} \sin \varphi(t) = J_{c} \sin \varphi(t)$ $I_{s}^{st} \text{ Josephson equation} \quad N_{s1,s2} = V_{1,2}n_{s1,s2}$ $(\text{current-phase relation}) \quad C_{LR} = C_{RL} = C$

- the 2nd Josephson equation is obtained from the gauge invariant phase difference $\varphi(\mathbf{r},t) = \theta_2(\mathbf{r},t) - \theta_1(\mathbf{r},t) - \frac{2\pi}{\Phi_0} \int_1^2 \mathbf{A}(\mathbf{r},t) \cdot \mathbf{P}(\mathbf{r},t) dt$

$$\frac{\partial \theta_1(t)}{\partial t} = -\frac{C}{\hbar} \sqrt{\frac{n_{s2}}{n_{s1}}} \cos \varphi(t) - \frac{e\Delta \phi}{\hbar}$$
$$\frac{\partial \theta_2(t)}{\partial t} = -\frac{C}{\hbar} \sqrt{\frac{n_{s1}}{n_{s2}}} \cos \varphi(t) + \frac{e\Delta \phi}{\hbar}$$

Summary of Lecture No. 10 (3)

- maximum Josephson current density J_c
 - can be calculated by e.g. wave matching method
 - $J_c = \frac{2e\hbar\kappa}{m_s} 2\sqrt{n_{s,1}n_{s,2}} \exp(-2\kappa d)$
 - Ambegaokar-Baratoff relation:
 - $J_c \cdot \frac{R_n}{A} = \frac{\pi}{2e} \Delta(T) \tanh\left(\frac{\Delta(T)}{2k_{\rm B}T}\right)$
- Josephson junction with applied current

$$E_{\text{pot}}(\varphi) = E_{J0}\left(1 - \cos \varphi - \frac{I}{I_c}\varphi\right)$$
 tilted wash

tilted washboard potential

many applications in digital and analog electronics

- magnetic field sensors (SQUIDs)
- switching devices, RSFQ logic, fast DACs
- voltage controlled oscillator, voltage standard
- mixers up to THz frequencies
- superconducting qubits

